Toward Compositional Analysis of Security Protocols Using Theorem Proving

Oleg Sheyner Jeannette Wing January 2000 CMU-CS-00-106

> School of Computer Science Carnegie Mellon University Pittsburgh, PA 15213

A shorter version of this paper has been submitted to the Thirteenth IEEE Computer Security Foundations Workshop, July 3-5, 2000

Abstract

Complex security protocols require a formal approach to ensure their correctness. The protocols are frequently composed of several smaller, simpler components. We would like to take advantage of the compositional nature of such protocols to split the large verification task into separate and more manageable pieces.

Various formalisms have been used successfully for reasoning about large protocol compositions by hand. However, hand proofs are prone to error. Automated proof systems can help make the proofs more rigorous. The goal of our work is to develop an automated proof environment for compositional reasoning about systems. This environment would combine the power of compositional reasoning with the rigor of mechanically-checked proofs. The hope is that the resulting system would be useful in verification of security protocols of real-life size and complexity.

Toward this goal, we present results of a case study in compositional verification of a private communication protocol with the aid of automated proof tool Isabelle/IOA.

This research is sponsored in part by the National Science Foundation under Grant No. CCR-9523972 and the National Security Agency under Award Number MDA904-99-C-5020. The U.S. Government is authorized to reproduce and distribute reprints for Governmental purposes notwithstanding any copyright annotation thereon. The views and conclusions contained herein are those of the authors and should not be interpreted as necessarily representing the official policies or endorsements, either expressed or implied of the U.S. Government.



1 Introduction

Today's security protocols require a formal approach to ensure that they satisfy important correctness properties. Traditional ways of verifying correctness by hand are prone to error and require a large investment of human effort and patience. Furthermore, these problems tend to grow worse as the size and complexity of the system being verified both increase. Automated proof tools can help make the proofs more rigorous. Such tools also need a lot of human guidance, and the automation they do provide typically does not scale well with the size of the problem.

The protocols we are interested in are frequently composed of several smaller, simpler protocols. We would like to take advantage of the compositional nature of such protocols to split the large verification task into separate, more manageable pieces. Existing proof systems do not provide a structured environment for compositional reasoning about systems. The goal of our work is to develop such an environment. This environment would combine the power of compositional reasoning with the rigor of mechanically-checked proofs. We would like the resulting system to be useful in verification of security protocols of real-life size and complexity. Toward that goal we have conducted a case study in compositional verification of a private communication protocol with the aid of the automated proof tool Isabelle. This paper describes our experiences with the case study.

I/O automata [Lyn96, LT89] have been successfully employed in hand verification of large reactive systems. I/O automata express reactive distributed systems concisely as compositions of several smaller subsystems. Meta-theorems about compositional properties of I/O automata help prove correctness theorems about the systems they describe.

Nancy Lynch has applied the I/O automata formalism to verifying a private communication protocol [Lyn99]. In this paper we take a version of the same protocol and verify its properties using the theorem prover Isabelle and I/O automata meta-theory developed by Olaf Müller [Mül98]. The protocol is decomposed into two components whose properties are proven separately. The top-level proofs then combine correctness theorems about the components and obtain a correctness proof about the composite protocol. The resulting formal description could be further combined with other security protocol components, and such compositions can be verified in Isabelle using the same compositional reasoning techniques.

The rest of this paper is organized as follows. Section 2 gives an introduction to I/O automata and the meta-theorems used in the Isabelle proofs. Section 3 describes two recent efforts to incorporate I/O automata into mechanical theorem provers PVS and Isabelle. Sections 4 and 5 discuss our experiences with verifying a private communication protocol of I/O using the Isabelle theorem prover. In section 6 we discuss our results.

2 An Introduction to I/O Automata

The Input/Output Automaton (I/O Automaton) model [Lyn96, LT89] is a general model used for formal descriptions of distributed reactive systems. An I/O Automaton A is a state machine in which the state transitions are associated with named actions. The actions are classified as either *input*, output, or internal. The input and output actions are called external actions. We let ext(A) designate the set of external actions of automaton A. External actions are used for communication with the automaton's environment, while the internal actions are visible only to the automaton itself.

I/O Automata state machines are typically given in a precondition-effect style. For each action, the code specifies the preconditions under which the action is permitted to occur, as a predicate on the automaton state, and the effects of the action on the automaton state. The effects may be given as a series of imperative statements, in which case it is understood that all of the effects occur in one atomic step.

The composition operator || allows an automaton representing a complex system to be constructed by composing automata representing individual system components. The composition identifies actions with the same name in different component automata. When any component automaton performs a step involving an action π , so do all component automata that include π . The state of the composition is the product of the states of its components.

When we compose a collection of automata, output actions of the components become output actions of the composition, internal actions of the components become internal actions of the composition, and actions that are inputs to some components but outputs of none become input actions of the composition.

A triple (s, π, s') is a step of an I/O automaton A if A has a transition from state s to state s' via action π . An execution fragment of A is a finite or infinite sequence $s_0\pi_0s_1\pi_1\ldots$ of alternating states and actions of A, where each subsequence $s_i\pi_is_{i+1}$ is a step of A. An execution of A is an execution fragment whose first state is a start state of A. The trace of an execution α is the subsequence γ of α consisting of external actions of A. The set of all traces of A is designated traces(A).

Let γ be a finite (possibly empty) sequence of external actions of automaton A, and let s and t be states of A. The triple (s, γ, t) is a move of A (written $s \stackrel{\gamma}{\Rightarrow}_A t$) if there exists a finite execution fragment α of A starting in s and ending in t such that $trace(\alpha) = \gamma$. Thus, a move $s \stackrel{\gamma}{\Rightarrow}_A t$ is a series of state transitions with the externally-visible behavior γ .

For reasoning about correctness properties of I/O automata, we use the notion of *implementation relation*, also called *trace inclusion*.

Definition 2.1. Given two I/O automata A and C with sets of identical external actions, we say that C implements A (denoted $C \leq A$) iff $traces(C) \subseteq traces(A)$.

Implementation relations are used to show that a concrete system C safely implements an abstract system A. Typically, A is a specification of safety properties we would like the concrete system to exhibit. Proving the relation $C \leq A$ guarantees that C exhibits only the external behaviors allowed by the specification A.

Implementation relations can be established by exhibiting *simulation relations* between the concrete and abstract automata.

Definition 2.2. Let C and A be I/O automata with identical external actions. A forward simulation from C to A is a relation R over states $(C) \times states(A)$ that satisfies the following conditions:

- If s is a start state of C, then there is a start state s' of A such that $(s,s') \in R$.
- If state s is reachable in C, state $s' \in R[s]$ is reachable in A, $a \in ext(C)$, and (s, a, t) is a step of C, then there is a move $s' \stackrel{a}{\Rightarrow}_A t'$ in A, where $t' \in R[t]$.

Intuitively, every externally visible step (s, a, t) of automaton C is simulated by a move $s' \stackrel{a}{\Rightarrow}_A t'$ of automaton A. The move must include exactly one external action a, but may include any finite number of internal actions.

We write $C \leq_F A$ when there is a forward simulation from C to A. The utility of forward simulations is established by the following theorem.

Theorem 2.1. Let C and A be I/O automata with identical external actions. If $C \leq_F A$, then $C \leq A$.

In this paper we make use of two weaker forms of forward simulations: refinement mappings and weak refinement mappings. A refinement mapping is a restricted form of forward simulations that allows each state of the concrete automaton C to be related to exactly one state of the abstract automaton A. Weak refinement mappings are further restricted. They allow the abstract automaton A to simulate a step of the concrete automaton C by at most one step.

Definition 2.3. Let C and A be I/O automata with identical external actions. A refinement mapping from C to A is a function M from states (C) to states (A) that satisfies the following conditions:

- If $s \in start(C)$ then $M(s) \in start(A)$.
- If state s is reachable in C, $a \in ext(C)$, and (s, a, t) is a step of C, then state M(s) is reachable in A and there is a move $M(s) \stackrel{a}{\Rightarrow}_A M(t)$ in A.

Definition 2.4. Let C and A be I/O automata with identical external actions. A weak refinement mapping from C to A is a function M from states (C) to states (A) that satisfies the following conditions:

- If $s \in start(C)$ then $M(s) \in start(A)$.
- If state s is reachable in C, $a \in ext(C)$, and (s, a, t) is a step of C, then state M(s) is reachable in A and (M(s), a, M(t)) is a step of A.

It is trivial to show that weak refinement mappings are refinement mappings, and that refinement mappings are forward simulations.

To prove trace inclusion $C \leq A$ by hand, one usually performs the following steps:

- Find a simulation relation R (or a refinement mapping M) over the states of C and A.
- Roughly speaking, to prove that the relation R is a simulation, for each transition (s, a, t) of C that begins with a reachable state s, and for each state $s' \in R[s]$ reachable in A, we must exhibit a transition (s', a, t') of A, where $t' \in R[t]$.
 - The proof usually proceeds by induction on the length of the execution leading up to the state s. For the base case, we verify that each start state of C has an R-related start state of A. For the inductive step, we consider each transition (s, a, t) of C that starts in a reachable state s. For each $s' \in R[s]$ we exhibit a transition (s', a, t') of A and prove that $(t, t') \in R$.
- During the proof of the inductive step, showing $(t,t') \in R$ sometimes requires us to place constraints on the possible values of t and t'. Here it is often helpful to prove invariant properties about the reachable states of C and A. These invariant properties provide us with the necessary constraints on t and t'.

The following theorem defines compositional properties of I/O automata and enables us to reason about individual components of complex systems.

Theorem 2.2. Let $C = C_1 || \dots || C_n$ and $A = A_1 || \dots || A_n$ be parallel compositions of I/O automata, where $ext(A_i) = ext(C_i)$ and $C_i \leq A_i$ for every i. Then ext(A) = ext(C) and $C \leq A$.

Hence, if we can decompose complex systems C and A into simpler components, we can prove trace inclusion between C and A by proving trace inclusion between individual components and then applying Theorem 2.2.

3 I/O Automata and Mechanical Theorem Proving

When a trace inclusion proof is attempted using a typical generic theorem prover, many issues crop up. The first question is how I/O automata should be represented in the specification language of the theorem prover. The language may lack expressive power or convenient features because the language is tailored for the theorem prover, rather than the user's needs.

Once the representation has been designed, it is necessary to verify that the representation satisfies the meta-theorems about I/O automata, in particular Theorems 2.1 and 2.2. These essential theorems may be difficult to prove for the chosen representation of I/O automata. One possible solution is to supply these and other theorems to the theorem prover in the form of axioms. This approach defeats some of the value of mechanical verification, since we could not be sure that our representation of I/O automata is sound.

If we are verifying a complex composition of multiple smaller automata, each individual automaton has to be hand-translated to the input language of the theorem prover—a laborious process that is prone to error. In our experience, subsequent attempts to prove properties of the system reveal many more errors resulting from faulty translations than errors inherent in the original I/O automata specification.

The process of proving theorems about automata in a theorem prover can be tedious. Prover commands are typically very different from the reasoning steps that humans usually make. Even if the user knows how

```
auto = IOA + Action + ..1.. +
types
   auto_state = ..2.
consts
   auto_asig :: action signature
   auto_trans :: (action, auto_state) transition set
   auto_ioa :: (action, auto_state) ioa
defs
   auto_asig_def "auto_asig == (\{..3..\}, \{..4..\}, \{..5..\})"
   auto_trans_def "auto_trans ==
           \{ tr. let s = fst(tr); \}
                          t = snd(snd(tr));
                          \alpha = fst(snd(tr))
                   case \alpha of
                      ..6.. \Rightarrow ..7..
                      8
   autolioa_def "autolioa == (autolasig, \{..9..\}, autoltrans, \{..10..\}, \{..11..\})"
end
```

Figure 1: Template for specifying I/O automata in Isabelle

the high-level proof should go, translating this knowledge into a complete proof in a mechanical prover can be a frustrating experience.

Recent work has addressed these complications and attempted to make automated verification of I/O automata systems more closely resemble hand verification. Myla Archer et al. recently developed TAME [AHS98] a high-level interface to the higher-order logic theorem prover PVS for specifying and proving invariant properties of I/O automata models. The TAME interface provides a template for translating I/O automata specifications into the PVS input language. A set of high-level commands lets the user prove invariant properties with the same type of steps that are commonly taken in hand proofs. However, TAME has significant shortcomings as well. There is no natural way to define an I/O automaton type and formalize I/O metatheory, including the composition operator and theorems about simulations and compositional reasoning. This is due to restrictions in the polymorphic features of the PVS specification language. Hence, TAME is suitable primarily for verifying invariant properties of relatively small systems.

Olaf Müller formalized a large part of the basic I/O automata meta-theory using the theorem prover Isabelle [Mül98]. Isabelle specification language has rich polymorphic mechanisms, making it suitable for consise specifications of I/O automata and associated operators. Müller's meta-theory includes a definition of the composition operator and proofs of Theorems 2.1 and 2.2. We used Müller's Isabelle/IOA system for our case study.

4 Trace Inclusion Proofs in Isabelle/IOA

The first step in the verification process is converting I/O automata specification and implementation (written in the traditional precondition-effect style) into the Isabelle input language. This task is reasonably easy because Isabelle/IOA contains the composition operator, an operator for hiding external actions (which helps make automata compatible for composition), and other standard operators from I/O automata theory. It is therefore not necessary to compose automata by hand, or otherwise modify them before doing the translation.

A template for formalizing automata in Isabelle's language is shown in Figure 1. The template assumes that the actions of the automaton have been defined as a datatype action in a separate theory named **Action**. To create a specific automaton out of the template, the user must fill in items 1 through 11 (marked in bold numbers in the figure), as follows.

The definition auto_trans_def specifies the transition relation on the state of the automaton using set comprehension notation. The relation is a set of triples $tr = (s, \alpha, t)$ satisfying the boolean case expression on the action name α . The user fills out items 6 through 8 to set up the transition relation for a specific instantiation of the template. Items 6 and 7 pair an action name with a boolean expression constraining the set of transitions labeled by the action name. All other actions of the automaton follow in item 8, using the same syntax.

Finally, the definition auto_ioa_def defines the entire I/O automaton as a 5-tuple consisting of the action signature, the set of initial states (item 9), the transition relation, and two types of fairness conditions (items 10 and 11). In this paper we will consider only safety properties, so the fairness conditions will always be empty sets. Section 5.1.1 contains an example translation of an I/O automaton into Isabelle using the template.

Once the I/O automata have been encoded in Isabelle, the next step is stating and proving invariant properties that will be used later in the implementation proof. A typical hand invariant proof proceeds by induction. For the base case, we show that the invariant holds in all initial states. For the inductive step, we check that each action preserves the invariant property. A similar strategy works in our Isabelle proofs of invariant properties. We have developed an Isabelle tactic (called simplify_inv_goal_tac) that takes the invariant goal, applies induction (thereby breaking the goal into subgoals for the base case and for each action) and automatically proves the "trivial" cases. In particular, the cases that do not modify the parts of the state involved in the invariant are proven automatically. After this tactic is applied, the user is left with the task of proving the remaining cases. In each case, the necessary reasoning is localized to the effects of one action, eliminating the need to reason about the entire automaton. Appendix A.7 shows an Isabelle proof of one of the invariants as an example.

The final step in the implementation proof is exhibiting a simulation relation or a refinement mapping from the states of the implementation to the states of the specification. The proof that a function is a refinement mapping is structurally similar to the proofs of invariant properties. Once again, we apply induction on the length of the execution to the goal and automatically discharge the "trivial" cases among the resulting subgoals. The rest of the subgoals are proven in the manner similar to the hand proof. Each subgoal corresponds to one step of the implementation automaton; the user must exhibit a corresponding move of the specification automaton and prove that the end states of the implementation step and the specification move are related by the refinement mapping.

When we want to generate a trace inclusion proof between two compositions of automata $C = C_1 || \dots || C_n$ and $A = A_1 || \dots || A_n$, we can take advantage of Theorem 2.2. Once we have obtained separate trace inclusion proofs for each pair of component automata C_i and A_i separately, we can apply the compositionality theorem to get trace inclusion between C and A. This step is easy, and requires only a side proof that the automata being composed are compatible with each other. We are developing Isabelle tactics that discharge most of this proof automatically.

5 Case Study: Verification of a Private Communication Protocol

We have taken a modified version of a private communication service protocol specified as I/O automata in [Lyn99] and used Müller's Isabelle/IOA to verify secrecy properties of the service. The main point of this exercise is to investigate the feasibility of using the theoretical machinery provided by I/O automata to perform compositional analysis of complex systems in an automated proof environment. A full description of the system together with the proofs appears in the Appendices. In the rest of the paper we give a high-level description of the system and discuss our experiences with Isabelle/IOA.

The private communication service is specified as an I/O automaton PC. The service lets clients exchange messages with each other using an insecure transmission channel. The specification guarantees that messages are delivered at most once, and their content remains secret from the adversary.

The service is implemented using a shared-key cryptosystem and contains a number of automata. Before going out on the *insecure communication channel*, each message passes through an *encoder* automaton and gets encrypted with a key that the encoder shares with a corresponding *decoder* automaton on the receiving side. The decoder decrypts the messages and passes them on to the client. The implementation model

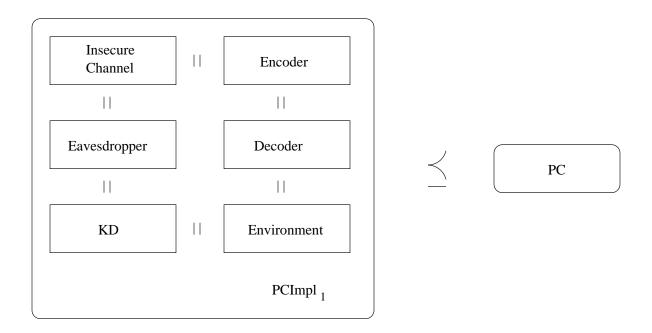


Figure 2: Composition $PCImpl_1$ implements specification PC

also includes a passive eavesdropper automaton. The eavesdropper can intercept messages appearing in the insecure channel and also compute new messages (via encryption and decryption functions) from the available information. Using a technique similar to assume-guarantee proofs, the environment automaton records our assumptions about the environment in which the service can operate correctly. In particular, the environment must not give away secrets to the eavesdropper.

The shared keys are generated by a key distribution service. The full implementation employs a version of the Diffie-Hellman protocol to generate and distribute shared keys. Since the analysis of key distribution is fairly involved, we decompose the implementation into two parts that can be verified independently. Figure 2 shows the structure of an I/O automata composition $PCImpl_1 = IC||Eve||KD||Enc||Dec||Env$ implementing specification PC.

In $PCImpl_I$, KD is a high-level specification, leaving out the details of key distribution and thus simplifying the structure of $PCImpl_I$. The Diffie-Hellman key distribution protocol can now be verified independently of the rest of the private communication protocol. The protocol consists of Diffie-Hellman nodes (one per client) and an insecure channel. Diffie-Hellman nodes exchange several messages over the channel in order to establish a shared key for a pair of clients. Just as in the private communication implementation, there is a passive eavesdropper and and an environment. Figure 3 shows the structure of an I/O automata composition $KDImpl = DH_I ||DH_2||IC||Eve||Env|$ implementing specification KD.

For simplicity, we assume (unrealistically) that the key distribution protocol and the private communication protocol have separate insecure channels and eavesdroppers, and the eavesdroppers do not communicate with each other. See [Lyn99] for a more realistic treatment combining the insecure channels and the eavesdroppers.

Breaking up the implementation in this manner lets us take advantage of the compositionality theorem about I/O automata (Theorem 2.2). We prove trace inclusion for compositions shown in Figures 2 and 3 in Isabelle. Theorem 2.2 then lets us substitute the Diffie-Hellman implementation KDImpl in place of the specification KD while preserving trace inclusion between $PCImpl_1$ and PC. The resulting implementation $PCImpl_2$ is shown in Figure 4.

Below we give a more detailed description of the PC and KD service specifications. Appendices A and B describe the compositions $PCImpl_1$ and KDImpl and give high-level descriptions of Isabelle trace inclusion proofs for Figures 2 and 3. Appendix C shows how the compositionality theorem is applied to obtain the

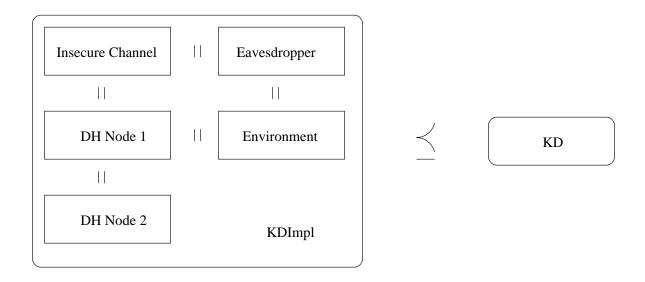


Figure 3: Composition KDImpl implements specification KD

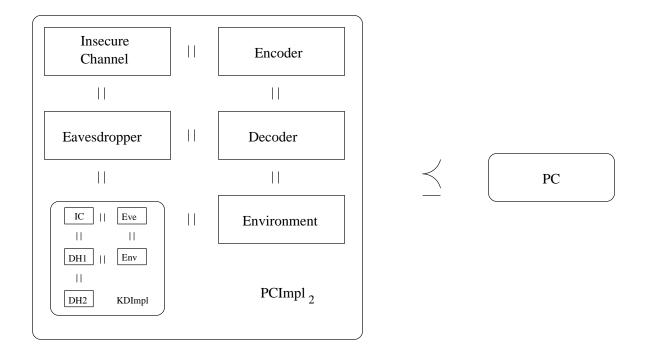


Figure 4: Composition $PCImpl_2$ implements specification KD

implementation relation for Figure 4.

5.1 The Services

In this section, we describe the two services that are implemented by the protocols and verified in this paper. The use of input and output actions provides convenient ways of composing these automata with others, and of describing what is preserved by implementation relationships. These specifications describe only safety properties, although the same methods can be used to handle liveness properties, formulated as live I/O Automata [GSSL93].

5.1.1 Private Communication

This section contains a specification of the problem of achieving private communication among the members of a finite collection P of clients. The specification expresses three properties: (1) only messages that are sent are delivered, (2) messages are delivered at most once, and (3) none of the messages are revealed by an "adversary." We describe the problem using a high-level I/O automaton specification PC(U, P, M, A), where U is a universal set of data values, P is an arbitrary finite set of client ports, $M \subseteq U$ is a set of messages, and A is an arbitrary finite set of adversary ports. This specification makes no mention of distribution or keys; these aspects will appear in implementations of this specification, but not in the specification itself. The specification simply describes the desired properties, as an abstract machine. As usual for automaton specifications, the properties, listed separately above, are intermingled in one description.

```
PC(U, P, M, A):
Signature:
                                                             Output:
          PC-send(m)_{p,q}, m \in M, p,q \in P, p \neq q
                                                               PC-receive (u)_{p,q}, u \in U, p,q \in P, p \neq q
                                                                reveal(u)_a, u \in U, a \in A
States:
       for every pair p, q \in P, p \neq q:
           buffer(p,q), a multiset of M
Transitions:
  PC-send(m)_{p,q}
                                                                         reveal(u)_a
                                                                            Precondition:
      Effect:
          add m to buffer(p,q)
                                                                                u \notin M
                                                                            Effect:
  PC-receive (u)_{p,q}
                                                                                none
      Precondition:
          u \in buffer(p,q)
      Effect:
          remove one copy of u from buffer(p,q)
```

The first two properties listed above, which amount to at-most-once delivery of messages that were actually sent, are ensured by the transition definitions for *PC-send* and *PC-receive*. The third property, privacy, is expressed by the constraint for *reveal*.

The following figure demonstrates the private communication specification translated into Isabelle/IOA. The translation fills in specific information about the specification into the template shown in section 4.

```
PC = IOA + Action + InfMultiset +
types
    PC_state = "P × P ⇒ U tmultiset"
consts
    PC_asig :: action signature
    PC_trans :: (action, PC_state) transition set
    PC_ioa :: (action, PC_state) ioa
```

```
defs
    PC_asig_def "PC_asig ==
            ((UN mpq. {PC_send mpq}),
            (ÙN u msg p q. {PC_receive u msg p q}) ∪ (UN u a. {reveal u a}),
            {})"
    PC_trans_def "PC_trans ==
            \{ tr. let s = fst(tr); \}
                           t = snd(snd(tr));
                           \alpha = fst(snd(tr))
                   case \alpha of
                        reveal u a ⇒ u ∉ M_set |
                       PC_send m p q \Rightarrow
                            (m ∈ M_set) &
                            (\mathbf{t} = (\lambda (\mathbf{p}', \mathbf{q}').
                                       if (p = p') & (q = q') then
                                           s(p', q') + \{m\}
                                           s (p', q'))) |
                       PC_receive u msg p q \Rightarrow
                            (u ∈ s (p, q)) &
                            (t = (\lambda (p', q').
                                       if (p = p') & (q = q') then
                                           s(p', q') - \{u\}
                                           s (p', q')))
    PC_ioa_def "PC_ioa == (PC_asig, \{\lambda \ (p, q). \emptyset\}, PC_trans, \{\}, \{\}\}"
```

The state of PC is represented as a function from a pair of clients of type P to a multiset of messages of type U. The definition of the transition relation gives a boolean expression for every triple (s, α, t) , where s and t are states and α is an action of PC. The boolean expression includes the precondition of α and relates t to s via the effects of α . Thus, the expression is true if and only if (s, α, t) is a step of PC.

5.1.2 Key Distribution

This is a drastically simplified key distribution service, which distributes a single key to several participants. We do not model requests for the keys, but assume that the service generates the key spontaneously. The simplified key distribution problem is specified by the automaton KD(U, P, K, A), where U is a universal set of data values, P is an arbitrary finite set of client ports, $K \subseteq U$ is a set of keys, and A is a finite set of adversary ports.

```
KD\left(U,P,K,A\right):

Signature:

Input: Internal: choose-key
Output: grant(u)_p, u \in U, p \in P
reveal(u)_a, u \in U, a \in A

States: chosen-key, an element of K \cup \{\bot\}, initially \bot
```

 $notified \subseteq P$, initially \emptyset

Transitions:

```
choose-key
                                                                        reveal(u)_a
   Precondition:
                                                                            Precondition:
       chosen-key = \bot
                                                                               u \notin K
                                                                            Effect:
       chosen-key := choose k where k \in K
                                                                               none
grant(u)_p
   Precondition:
       chosen-key \neq \bot
       u = chosen-key
       p \notin notified
   Effect:
       notified := notified \cup \{p\}
```

6 Discussion

The benefits of decomposing large systems into smaller parts for verification are twofold. From the software engineering perspective, formalizing and reasoning about large monolithic systems quickly becomes unmanageable. The number of potential interactions between state components typically increases exponentially with the size of the state and the size of the transition relation. When the system has more than a few state components, just formulating the necessary invariants can prove to be a daunting task. Compositional reasoning lets us take a modular approach to verification. We can focus on proving properties of self-contained systems of reasonable size and build up a component library for constructing larger systems. Compositionality results let us combine proven properties of components and obtain new results about the larger system without going through the verification process from scratch. One can imagine that somewhat more realistic versions of the PC and KD services and their implementations could be a part of a library of formalized security and cryptography components.

Decomposition also helps avoid the state explosion problems common to all automated verification tools. Isabelle's simplifier was valuable in reducing the human effort in our verification exercise, but in our experience its running time greatly depends on the size of automata being verified. The table below shows the running time on a set of theorems proven automatically by an identical invocation of the simplifier. Each theorem describes how a transition of an n-automata composition is projected onto the individual components. The table gives the timings for $n \in \{3, 4, 5, 6\}$.

n	3	4	5	6
time	5.5~sec	$27.9 \ sec$	$3.8 \ min$	$40.1 \ min$

We did not prove the theorems for higher values of n because for $n \geq 7$ the simplifier requires more than the 256MB of RAM available on the test machine. But the data in the table suggest that even without the space restriction, the automatic proof tools in Isabelle would not be able to handle larger systems in a reasonable amount of time, and without them the verification effort is prohibitively expensive. In the small example verified in this paper, we split the task of verifying trace inclusion for a nine-component system $PCImpl_2$ into two separate tasks, one of which deals with a six-component system $PCImpl_1$ and the other with a five-component system KDImpl. Notably, we could not prove the projection theorems for the nine-component case, but could do so for the smaller component cases. This modest division resulted in substantial savings primarily because complexity, running time, and space requirements appear to be exponentially related to problem size. In the context of real-world systems that can have dozens of such components, abstraction and decomposition become essential.

6.1 Observations on Benefits of Formal Verification

Refinement proofs turned out to be a more effective way of fleshing out specification problems than invariant proofs. Invariant proofs may touch only specific parts of the protocol state and leave untouched more abstract

questions about what the protocol is doing. The refinement proof makes explicit all the assumptions about why the implementation does what the specification intended.

In particular, during the refinement proof for the implementation $PCImpl_I$ we were forced to go back and prove several auxiliary invariants whose utility were not obvious a priori. This in turn led us to typos and errors in our formalization of the cryptosystems and component automata. Although the bugs caught during the process of proving invariant lemmas and trace inclusion were mostly errors in our formalization, we caught one error in the original description of $PCImpl_I$ protocol (some uninitialized variables led to failed proofs of the base case) and a typo in an invariant statement in [Lyn99] (see remark about invariant B.1 in Appendix B.3).

6.2 Efficiency Issues

The human effort spent on the project included (1) twelve weeks for formalizing and verifying $PCImpl_1 \leq PC$, (2) three weeks for verifying $KDImpl \leq KD$, and (3) three days for verifying $PCImpl_2 \leq PC$. A substantial fraction of the time in stage 1 was spent learning Isabelle/IOA and setting up the procedure for formalizing I/O automata, stating and proving invariants, and proving trace inclusion. This accounts for most of the difference in effort between stages 1 and 2. Stage 3 was much shorter due to our use of the compositionality theorem.

We believe that additional automation can reduce the human effort substantially in all phases of the verification process. At the level of the prover, additional tactics can automate tasks that commonly show up in reasoning about I/O automata. These tactics fall into two categories. One set of tactics would simulate the high-level proof steps used in human-style I/O automata proofs. These would be similar to the proof strategies offered by Archer's TAME environment for PVS. Another set of tactics would help the user deal with proof obligations specific to Isabelle and the Isabelle formalization of I/O automata meta-theory. For example, applying the compositionality theorem requires proofs for side conditions that the Isabelle type checker does not guarantee. It must be shown that the I/O automata definitions are well formed the sets of input, output, and internal actions are disjoint, and the transition relation is defined only for the actions in the automaton signature definition. Furthermore, the user must show that the automata being composed are compatible with each other. These proofs have common structure and can therefore be effectively encapsulated in a higher-level Isabelle tactic. The tactic would be used with every application of the compositionality theorem.

There are also ways to improve efficiency at the user interface level. A compiler can take care of translating I/O automata (expressed in a suitable way) into an Isabelle formalization. It is also possible to generate a general framework for invariant definitions and trace inclusion proofs automatically, letting the user fill in definitions and proof script details specific to the problem.

One of the biggest obstacles to formal reasoning with theorem provers remains their cumbersome nature and the level of attention to low-level details required of the user. Isabelle is not an exception. Interacting with the bare-bones prover throughout the verification cycle can be a frustrating experience, which is why we emphasize the need to automate as much of the process as possible. With the enchancements discussed above, the task of formalizing the specification and setting up proof goals and induction can be substantially automated. Most user interaction with the prover would take place when reasoning about individual automata actions. The actions typically have a small and localized effect on the automaton state, which makes the proofs more manageable.

6.3 Technical Issues

In Müller's formalization of I/O automata meta-theory the binary automata composition operator has the following type, given in Isabelle's ML-like notation:

$$| | :: (\alpha, \sigma) \ ioa \rightarrow (\alpha, \tau) \ ioa \rightarrow (\alpha, \sigma \times \tau) \ ioa$$

where α is the action type, σ and τ are state types of the automata being composed, and $\sigma \times \tau$ is the state type of the composition. The composition operator requires that both automata be defined over the

same action space α . If we apply the operator multiple times to compose several automata, every action of every component must be a member of the same action space. Mechanized induction on the action datatype generates a subcase for each action in the action space, including those that do not belong to the component being verified. This means that inductive proofs do not scale well for large compositions of automata. This is a serious problem, as it undermines the primary benefit of compositional reasoning: scalability. It takes over an hour for Isabelle (ver. 99) to execute in interactive mode the invariant and refinement proof scripts developed in this project. The simplifier spends the majority of that time reducing inductive subcases for actions, considering many more cases than necessary.

Fixing the problem without completely revising the meta-theory requires a richer type system than supported by Isabelle/HOL. For example, in a polymorphic language with subtyping and union types [Pie91], the composition operator could be given the following type:

$$(\alpha, \sigma) ioa \rightarrow (\beta, \tau) ioa \rightarrow (\alpha \vee \beta, \sigma \times \tau) ioa$$

The action type of the composition $\alpha \vee \beta$ is the union type derived from the action types α and β of the components. Assuming that the usual binary operators on sets (union, intersection, difference) have the type α set $\rightarrow \beta$ set $\rightarrow (\alpha \vee \beta)$ set, the existing definition of the composition operator would still make sense in this setting.

7 Conclusions

Existing compositional proof methods, including implementation relations between I/O Automata, are adequate for handling large classes of verification problems. Numerous case studies have used these techniques by hand to prove global properties of non-trivial systems. Until recently, automated verification tools have not included compositional techniques in their repertoire. Yet, the strengths of compositional reasoning and automated reasoning have the potential to complement each other.

Automation demands that compositional proofs be made strictly rigorous. It does not tolerate typos or imprecise wording, which can lead to subtle errors in hand proofs. Forced to develop proofs according to these exacting standards, the user gains deeper understanding of the subtleties of the system and more confidence in the final product. Although time consuming to use, automated proof tools make proof rechecking much easier, which can result in substantial time savings in the iterative development/verification cycle. Conversely, compositional techniques offer the best hope of dealing with state explosion and complexity problems associated with automated verification of non-trivial systems.

Our experience with the Isabelle/IOA verification environment leads us to conclude that there is a lot of work yet to be done before the potential benefits of automated compositional reasoning are fully realized. Using Isabelle/IOA is a labor-intensive undertaking, and the environment does not appear to be sufficiently scalable. These issues can be resolved with additional effort, and we believe that the benefits of the compositional approach make the effort worthwhile.

Acknowledgments

The authors wish to thank Nancy Lynch for her support and encouragement for our project and her feedback to an earlier draft of this paper.

References

- [AHS98] M. Archer, C. Heitmeyer, and S. Sims. TAME: A PVS interface to simplify proofs for automata models. UITP '98, July 1998.
- [GSSL93] R. Gawlick, R. Segala, J.F. Sogaard-Andersen, and N. Lynch. Liveness in timed and untimed systems. Technical Report MIT/LCS/TR-587, MIT, Laboratory for Computer Science, Cambridge, MA., December 1993.

- [LT89] N. Lynch and M. Tuttle. An Introduction to Input/Output Automata. CWI-Quarterly, 2(3):219–246, September 1989.
- [Lyn96] N. Lynch. Distributed Algorithms. Morgan Kaufmann Publishers, San Mateo, CA, March 1996.
- [Lyn99] N. Lynch. I/O automaton models and proofs for shared-key communication systems. 12th IEEE Computer Security Foundations Workshop (CSFW12), pages 14-29, June 1999.
- [Mül98] O. Müller. A Verification Environment for I/O Automata Based on Formalized Meta-Theory. PhD thesis, Technische Universitäat München, 1998.
- [Pie91] B.C. Pierce. Programming with intersection types, union types, and polymorphism. Technical Report CMU-CS-91-106, Carnegie Mellon University, February 1991.

A Private Communication Implementation

In this appendix, we describe the protocol that implements the private communication specification from Section 5.1.1. The protocol uses a shared-key cryptosystem \mathcal{C} to encrypt messages before sending them over an insecure communication channel. The protocol keeps the messages secure against passive eavesdroppers.

We give automaton models for some system components that appear in many security-related settings: environments for security services, insecure channels, and eavesdroppers. They are presented in a parameterized fashion so that they can be used in different contexts. We then put these components together in the private communication protocol.

A.1 Cryptosystems

A cryptosystem signature S consists of:

- $TN_{\mathcal{S}}$, a set of type names.
- $FN_{\mathcal{S}}$, a set of function names.
- $domain_{\mathcal{S}}$, a mapping from $FN_{\mathcal{S}}$ to $(TN_{\mathcal{S}})^*$.
- $range_{\mathcal{S}}$, a mapping from $FN_{\mathcal{S}}$ to $TN_{\mathcal{S}}$.
- $EN_{\mathcal{S}} \subseteq FN_{\mathcal{S}}$, a set of easy function names.

A constant name is a function name f such that $domain_{\mathcal{S}}(f) = \lambda$. Let $CN_{\mathcal{S}} \subseteq FN_{\mathcal{S}}$ denote the set of constant names of \mathcal{C} . We omit the subscript \mathcal{S} where no confusion seems likely. A $cryptosystem\ \mathcal{C}$ consists of:

- A cryptosystem signature $sig_{\mathcal{C}}$. We write $TN_{\mathcal{C}}$ as shorthand for $TN_{sig_{\mathcal{C}}}$, etc.
- $set_{\mathcal{C}}$, a mapping from $TN_{\mathcal{C}}$ to disjoint sets.
- $fun_{\mathcal{C}}$, a mapping from $FN_{\mathcal{C}}$ to functions; We require that if $domain_{\mathcal{C}}(f) = (t_1, \ldots, t_k)$ and $range_{\mathcal{C}}(f) = t$ then $fun_{\mathcal{C}}(f) : set_{\mathcal{C}}(t_1) \times \cdots \times set_{\mathcal{C}}(t_k) \to set_{\mathcal{C}}(t)$.

We write $set_{\mathcal{C}}$ for $\bigcup_{t \in TN_{\mathcal{C}}} set_{\mathcal{C}}(t)$. We omit the subscript \mathcal{C} where no confusion seems likely. If $X \cup \{y\} \subseteq set_{\mathcal{C}}$, we say that y is easily reachable from X in \mathcal{C} provided that y is obtainable starting from elements of X, by applying only functions denoted by function names in $EN_{\mathcal{C}}$.

A.1.1 Term Cryptosystems

If S is a cryptosystem signature, then the terms of S, and their types, are defined recursively, as follows:

- 1. If $c \in CN_{\mathcal{S}}$ and $range_{\mathcal{S}}(c) = t$, then c is a term and $type_{\mathcal{S}}(c) = t$.
- 2. If $f \in FN_{\mathcal{S}}$, $domain_{\mathcal{S}}(f) = t_1, t_2, \dots, t_k$, where $k \geq 1$, $range_{\mathcal{S}}(f) = t$, and e_1, \dots, e_k are terms of types t_1, \dots, t_k , respectively, then the expression $e = f(e_1, \dots, e_k)$ is a term, and $type_{\mathcal{S}}(e) = t$.

Let $Terms_{\mathcal{S}}(t)$ denote the set of terms of \mathcal{S} of type t. Let $Terms_{\mathcal{S}}$ denote the set of all terms of \mathcal{S} .

Some of the cryptosystems we consider are best understood as term algebras derived from cryptosystem signatures. In these cases, the values of the various types are, formally, equivalence classes of terms: An equivalence relation R on $Terms_{\mathcal{S}}$ is said to be a congruence provided that the following hold.

- 1. If eRe' then $type_{\mathcal{S}}(e) = type_{\mathcal{S}}(e')$.
- 2. Suppose that $f \in FN_{\mathcal{S}}$, $domain_{\mathcal{S}}(f) = t_1, t_2, \ldots, t_k$, where $k \geq 1$, $range_{\mathcal{S}}(f) = t$, e_1, \ldots, e_k are terms of types t_1, \ldots, t_k , respectively, e'_1, \ldots, e'_k are terms of types t_1, \ldots, t_k , respectively, and for all $i, 1 \leq i \leq k$, $e_i Re'_i$. Then $f(e_1, \ldots, e_k) Rf(e_1, \ldots, e_k)$.

Let \mathcal{S} be a cryptosystem signature and R a congruence on $Terms_{\mathcal{S}}$. Then the $term\ cryptosystem\ \mathcal{C}$ for \mathcal{S} and R is the unique cryptosystem satisfying:

- $sig_{\mathcal{C}} = \mathcal{S}$.
- If $t \in TN_{\mathcal{C}}$, then $set_{\mathcal{C}}(t)$ is the set of all R-equivalence classes of terms of type t in $Terms_{\mathcal{C}}$.
- If $f \in FN_{\mathcal{C}}$, $domain_{\mathcal{C}}(f) = (t_1, \ldots, t_k)$ and $range_{\mathcal{C}}(f) = t$ then $fun_{\mathcal{C}}(f)$ is the function from $set_{\mathcal{C}}(t_1) \times \cdots \times set_{\mathcal{C}}(t_k)$ to $set_{\mathcal{C}}(t)$ defined as follows. Suppose that $e_i \in set_{\mathcal{C}}(t_i)$ for all $i, 1 \leq i \leq k$. Then $fun_{\mathcal{C}}(f)([e_1]_R, \ldots, [e_k]_R)$ is defined to be $[f(e_1, \ldots, e_k)]_R$. (Since R is a congruence, this is well-defined.)

We use the notation $R_{\mathcal{C}}$ for the congruence relation R of \mathcal{C} . If $e \in Terms_{\mathcal{C}}$, then we write $[e]_{\mathcal{C}}$ for the equivalence class of e with respect to $R_{\mathcal{C}}$. Also, if $E \subseteq Terms_{\mathcal{C}}$ then we write $[E]_{\mathcal{C}}$ for the set of equivalence classes $[e]_{\mathcal{C}}$ for $e \in E$.

In the rest of this section we describe two specific cryptosystems. The first kind of cryptosystem, a shared-key cryptosystem, is used in shared key communication. The second kind, a base-exponent cryptosystem, is used in the Diffie-Hellman key distribution protocol.

A.1.2 Shared-key cryptosystems

A shared-key cryptosystem \mathcal{C} is a term cryptosystem. The signature $\mathcal{S} = sig_{\mathcal{C}}$ is defined as follows. $TN_{\mathcal{S}}$ consists of two type names: "M" for messages and "K" for keys. $FN_{\mathcal{S}}$ consists of:

- enc, with domain(enc) = ("M", "K") and range(enc) = "M".
- dec, with domain(dec) = ("M", "K") and range(dec) = "M".
- $MConst_{\mathcal{S}}$, a set of message constant names, with range(m) = "M" for all $m \in MConst_{\mathcal{S}}$.
- $KConst_{S}$, a set of key constant names, with range(k) = "K" for all $k \in KConst_{S}$.

 $EN_{\mathcal{S}} = \{enc, dec\}$. We write the congruence relation on terms of a shared-key cryptosystem as $=_s$. The relation $=_s$ is defined by means of all equations of the form:

• dec(enc(m,k),k) = m, where $m,k \in Terms_{\mathcal{S}}$, type(m) = "M", type(k) = "K".

Specifically, we want the smallest congruence relation on *Termss* that equates all terms that are related by the given equations. In Isabelle we define this relation inductively as follows:

- 1. $m \stackrel{i}{=}_s m$ for all terms m
- 2. if $m_1 \stackrel{i}{=}_s m_2$ and $k_1 \stackrel{i}{=}_s k_2$, then $enc(m_1, k_1) \stackrel{i}{=}_s enc(m_2, k_2)$
- 3. if $m_1 \stackrel{i}{=}_s m_2$ and $k_1 \stackrel{i}{=}_s k_2$, then $dec(m_1, k_1) \stackrel{i}{=}_s dec(m_2, k_2)$
- 4. if $enc(m,k) \stackrel{i}{=}_s e$, then $dec(e,k) \stackrel{i}{=}_s m$
- 5. If $m_1 \stackrel{i}{=}_s m_2$, then $m_2 \stackrel{i}{=}_s m_1$
- 6. If $m_1 \stackrel{i}{=}_s m_2$ and $m_2 \stackrel{i}{=}_s m_3$, then $m_1 \stackrel{i}{=}_s m_3$

Lemma A.1. The definitions of $=_s$ and $\stackrel{i}{=}_s$ are equivalent.

Proof. Suppose that terms t_1 and t_2 are related by $\stackrel{i}{=}_s$. We prove that $t_1 =_s t_2$ by induction on the derivation of $t_1 \stackrel{i}{=}_s t_2$.

Consider the last rule in the derivation. There are six possibilities:

- 1. $t_1 = t_2 = m$. By reflexivity of $=_s$, $t_1 =_s t_2$.
- 2. $t_1 = enc(m_1, k_1)$ and $t_2 = enc(m_2, k_2)$. By the inductive hypothesis, we have $m_1 =_s m_2$ and $k_1 =_s k_2$. The result follows because $=_s$ is a congruence.
- 3. Similar to case 2.
- 4. $t_1 = dec(e, k)$ and $t_2 = m$. By the inductive hypothesis, we have $enc(m, k) =_s e$. Using the fact the $=_s$ is a congruence, we obtain $dec(enc(m, k), k) =_s dec(e, k)$. From the equations defining $=_s$ and transitivity it follows that $m =_s dec(e, k)$.
- 5. Result follows from symmetry of $=_s$.
- 6. Result follows from transitivity of $=_s$.

Now suppose that terms t_1 and t_2 are related by $=_s$. If t_1 and t_2 are related by the equations defining $=_s$, then assume that $t_1 = dec(enc(m, k), k)$ and $t_2 = m$ for some m and k. We get $t_1 \stackrel{i}{=}_s t_2$ by applying rule 4 from the inductive definition of $\stackrel{i}{=}_s$ with e = enc(m, k).

We must also show that $\stackrel{i}{=}_s$ is a congruence. $\stackrel{i}{=}_s$ is reflexive by rule 1, symmetric by rule 5, transitive by rule 6, and a congruence by rules 2 and 3.

Lemma A.2. Suppose that e_i is a term of type "M", $i \in \{1,2\}$, and enc_i and dec_i are the number of enc function names and dec functions names in e_i , respectively, and $e_1 \stackrel{i}{=}_s e_2$. Then $enc_1 - dec_1 = enc_2 - dec_2$.

Proof. By induction on the structure of the derivation of $e_1 \stackrel{i}{=}_s e_2$.

A.1.3 Base-exponent cryptosystems

A base-exponent cryptosystem C is a term cryptosystem in which, letting $S = sig_{C}$: TN_{S} consists of two type names, "B" for bases and "X" for exponents. FN_{S} consists of:

- exp, with domain(exp) = ("B", "X") and range(exp) = "B".
- $BConst_{\mathcal{S}}$, a set of base constant names, with range(b) = "B" for all $b \in BConst_{\mathcal{S}}$.
- $XConst1_{\mathcal{S}}$ and $XConst2_{\mathcal{S}}$, two disjoint sets of exponent constant names, with $domain(x) = \lambda$ and range(x) = "X" for all $x \in XConst1_{\mathcal{S}} \cup XConst2_{\mathcal{S}}$.

 $EN_{\mathcal{S}} = \{exp\} \cup BConst_{\mathcal{S}}$. We write the congruence relation on terms of a base-exponent cryptosystem as $=_b$. The relation $=_b$ is defined by means of all equations of the form:

• exp(exp(b,x),y) = exp(exp(b,y),x), where $b,x,y \in Terms_{\mathcal{S}}$, type(b) = "B", type(x) = type(y) = "X".

In the Isabelle formalization of base-exponent cryptosystems, we define the relation $\stackrel{i}{=}_b$ inductively as follows:

- 1. $m \stackrel{i}{=}_b m$ for all terms m
- 2. if $m_1 \stackrel{i}{=}_b m_2$ and $x_1 \stackrel{i}{=}_b x_2$, then $exp(m_1, x_1) \stackrel{i}{=}_b exp(m_2, x_2)$
- 3. $exp(exp(m, x_1), x_2) \stackrel{i}{=}_b exp(exp(m, x_2), x_1)$
- 4. If $m_1 \stackrel{i}{=}_b m_2$, then $m_2 \stackrel{i}{=}_b m_1$

5. If $m_1 \stackrel{i}{=}_b m_2$ and $m_2 \stackrel{i}{=}_b m_3$, then $m_1 \stackrel{i}{=}_b m_3$

Lemma A.3. The definitions of $=_b$ and $\stackrel{i}{=}_b$ are equivalent.

Proof. Suppose that terms t_1 and t_2 are related by $\stackrel{i}{=}_b$. We prove that $t_1 =_b t_2$ by induction on the derivation of $t_1 \stackrel{i}{=}_b t_2$. Consider the last rule in the derivation. There are five possibilities:

- 1. $t_1 = t_2 = m$. By reflexivity of $=_b, t_1 =_b t_2$.
- 2. $t_1 = exp(m_1, x_1)$ and $t_2 = exp(m_2, x_2)$. By the inductive hypothesis, we have $m_1 =_b m_2$ and $x_1 =_b x_2$. The result follows because $=_b$ is a congruence.
- 3. $t_1 = exp(exp(m, x_1), x_2)$ and $t_2 = exp(exp(m, x_2), x_1)$. From the equations defining $=_b$ it follows immediately that $t_1 =_b t_2$.
- 4. Result follows from symmetry of $=_b$.
- 5. Result follows from transitivity of $=_b$.

Now suppose that terms t_1 and t_2 are related by $=_b$. If t_1 and t_2 are related by the equations defining $=_b$, then assume that $t_1 = \exp(\exp(b, x), y)$ and $t_2 = \exp(\exp(b, y), x)$ for some b, x, and y. We get $t_1 \stackrel{i}{=}_b t_2$ by applying rule 3 from the inductive definition of $\stackrel{i}{=}_b$ with $m = b, x_1 = x$, and $x_2 = y$.

We must also show that $\stackrel{i}{=}_b$ is a congruence. $\stackrel{i}{=}_b$ is reflexive by rule 1, symmetric by rule 4, transitive by rule 5, and a congruence by rule 2.

Define $B2_{\mathcal{S}}$ to be the set of all terms of the form exp(exp(b,x),y), where $b \in BConst_{\mathcal{S}}$, $x \in XConst1_{\mathcal{S}}$ and $y \in XConst2_{\mathcal{S}}$. An augmented base-exponent cryptosystem is a base-exponent cryptosystem together with a distinguished element $b0_{\mathcal{S}}$ of $BConst_{\mathcal{S}}$.

Lemma A.4. Suppose that e_i is a term of type "B", $i \in \{1, 2\}$, and exp_i is the number of exp function names in e_i , and $e_1 \stackrel{i}{=}_s e_2$. Then $exp_1 = exp_2$.

Proof. By induction on the structure of the derivation of $e_1 \stackrel{i}{=}_b e_2$.

A.2 Environment Automata

Here we assume that U is a universal set of data values, A is an arbitrary finite set of adversary ports, that is, locations where information can be communicated to the adversary, and $N \subseteq U$. The environment automaton Env(U, A, N) models any entities other than the channels from which an eavesdropper may learn information. It says that the environment is capable of communicating elements of U at any adversary port $a \in A$, but in fact does not communicate any elements of N.

```
Env(U,A,N): Signature: Input: Output: None learn(u)_a, u \in U, a \in A States: No variables
```

```
\begin{array}{c} learn(u)_a \\ \text{Precondition:} \\ u \notin N \\ \text{Effect:} \end{array}
```

none

Transitions:

A.3 Insecure Channel Automata

Here we assume that U is a universal set of data values, P is an arbitrary finite set of client ports, and A is an arbitrary finite set of adversary ports. The insecure channel admits send and receive actions for all elements of U and also has eavesdrop output actions, by which information in transit passes to an outsider. The insecure channel allows any message in transit to be communicated to an outsider via the eavesdrop actions.

```
IC(U, P, A):
Signature:
       Input:
           IC-send(u)<sub>p,q</sub>, u \in U, p,q \in P, p \neq q
                                                                IC-receive(u)_{p,q}, u \in U, p,q \in P, p \neq q
                                                                eavesdrop(u)_{p,q,a}, u \in U, p,q \in P, p \neq q, a \in A
States:
       for every p, q \in P, p \neq q:
           buffer(p,q), a multiset of U, initially empty
Transitions:
  IC-send(u)_{p,q}
                                                                            eaves drop(u)_{p,q,a}
      Effect:
                                                                                Precondition:
          add u to buffer(p,q)
                                                                                    u \in buffer(p,q)
                                                                                Effect:
  IC-receive (u)_{p,q}
                                                                                    none
      Precondition:
          u \in buffer(p,q)
      Effect:
          remove one copy of u from buffer(p,q)
```

A.4 Eavesdropper Automata

Here we assume that \mathcal{C} is a cryptosystem, P is an arbitrary finite set of client ports, and A is an arbitrary finite set of adversary ports. We define a model for an eavesdropper, as a nondeterministic automaton $Eve(\mathcal{C}, P, A)$. Eve simply remembers everything it learns and hears, and can reveal anything it has, at any time. It does this by maintaining a variable has, initially \emptyset . The value of has may change only in restricted ways: Namely, when $eavesdrop(u)_{p,q,a}$ or $learn(u)_a$ occurs, u gets added to has. When an internal compute action occurs, the value resulting from applying an easy function (one in $EN_{\mathcal{C}}$) to values in has may be added to has. We restrict the reveal(u) output so that $u \in has$, that is, Eve can only report a value that it has. Similar treatments of known information appear elsewhere in the literature.

```
Eve(\mathcal{C},P,A)\colon Signature: Input: Internal: eavesdrop(u)_{p,q,a},\ u\in set_{\mathcal{C}},\ p,q\in P,\ p\neq q,\ a\in A \\ learn(u)_a,\ u\in set_{\mathcal{C}},\ a\in A \\ Output: \\ reveal(u)_a,\ u\in set_{\mathcal{C}},\ a\in A \\  States: has\subseteq set_{\mathcal{C}},\ initially\ \emptyset
```

Transitions:

```
eavesdrop(u)_{p,q,a}
                                                                              reveal(u)_a
                                                                                  Precondition:
    Effect:
        has := has \cup \{u\}
                                                                                      u \in has
                                                                                  Effect:
learn(u)_a
                                                                                      none
    Effect:
        has := has \cup \{u\}
                                                                              compute(u, f)_a
                                                                                  Precondition:
                                                                                     \{u_1,\ldots,u_k\}\subseteq s.h\,as
                                                                                      u = f(u_1, \dots, u_k)
                                                                                  Effect:
                                                                                      has := has \cup \{u\}
```

The rest of this appendix describes a straightforward shared-key communication protocol. The protocol simply uses a shared key, obtained from a key distribution service, to encode and decode messages. Throughout the section, we assume that \mathcal{C} is a shared-key cryptosystem, P is a set (of clients) with at least 2 elements, and A is a nonempty finite set (of adversaries).

A.5 The Encoder and Decoder

We define parameterized encoder and decoder automata, parameterized by the shared-key cryptosystem C, the set P of clients, and elements $p, q \in P$, $p \neq q$. Note that, in the code for IC-send(u), we are using the abbreviation enc for $fun_{C}(enc)$ – that is, we are suppressing mention of the particular cryptosystem C.

```
Enc(\mathcal{C}, P)_{p,q}, where p, q \in P, p \neq q:
Signature:
                                                            Output:
        Input:
            \textit{PC-send}(m)_{p,q}, \, m \in [MConst_{\mathcal{C}}]
                                                               IC-send(u)_{p,q}, u \in set_{\mathcal{C}}
            grant(u)_p, u \in set_{\mathcal{C}}
States:
        buffer, a multiset of elements of [MConst_{\mathcal{C}}], initially empty
        shared-key \in [KConst_{\mathcal{C}}] \cup \{\bot\}, initially \bot
Transitions:
   PC-send(m)_{p,q}
                                                                                   grant(u)_p
                                                                                       Effect:
       Effect:
           add m to buffer
                                                                                           if u \in [KConst_{\mathcal{C}}] then
                                                                                              shared-key := u
  IC-send(u)_{p,q}
       Precondition:
           m is in \mathit{buffer}
           shared-key \neq \bot
           u = enc(m, shared-key)
       Effect:
           remove one copy of m from buffer
More-or-less symmetrically, we have:
Dec(\mathcal{C}, P)_{p,q}, where p, q \in P, p \neq q:
Signature:
```

Output:

States:

Input:

IC-receive $(u)_{p,q}, u \in set_{\mathcal{C}}$

 $grant(u)_q, u \in set_{\mathcal{C}}$

PC-receive $(u)_{p,q}, u \in set_{\mathcal{C}}$

```
buffer, a multiset of elements of set_{\mathcal{C}}("M"), initially empty shared\text{-}key \in [KConst_{\mathcal{C}}] \cup \{\bot\}, initially \bot
```

Transitions:

```
 \begin{array}{lll} IC\text{-}receive}(u)_{p,q} & grant(u)_q \\ \text{Effect:} & \text{Effect:} \\ \text{if } u \in set_{\mathbb{C}}("M") \text{ then} & \text{if } u \in [KConst_{\mathbb{C}}] \text{ then} \\ \text{add } u \text{ to } buffer & shared\text{-}key := u \\ \\ PC\text{-}receive}(u)_{p,q} & \\ \text{Precondition:} & m \text{ is in } buffer & \\ shared\text{-}key \neq \bot & \\ u = dec(m, shared\text{-}key) & \\ \text{Effect:} & \\ \text{remove one copy of } m \text{ from } buffer \\ \\ \end{array}
```

A.6 The Complete Implementation

In the rest of this section, we assume: $U = set_{\mathcal{C}}$; $M = [MConst_{\mathcal{C}}]$; $K = [KConst_{\mathcal{C}}]$; $N = M \cup K$; U' is an arbitrary set with $K \subseteq U'$; A' is an arbitrary set, disjoint from A.

The implementation consists of encoder and decoder components, an insecure channel, eavesdropper and environment, plus a key distribution service. More precisely, the implementation, $PCImpl_1(\mathcal{C}, P, A, U', A')$, is obtained by composing the following automata and then hiding certain actions.

- $Enc(\mathcal{C}, P)_{p,q}, Dec(\mathcal{C}, P)_{p,q}, p, q \in P, p \neq q$.
- IC(U, P, A), Eve(C, P, A), Env(U, A, N).
- KD(U', P, K, A'), a key distribution service.

In this system, the eavesdropper Eve does not acquire any information directly from the KD component.

To get $PCImpl_1(\mathcal{C}, P, A, U', A')$, we hide the following actions in the composition just defined: $eavesdrop_{p,q,a}$, $p, q \in P$, $a \in A$; $IC\text{-}send_{p,q}$, $IC\text{-}receive_{p,q}$, $p, q \in P$; $grant_p$, $p \in P$; $learn_a$, $a \in A$; $reveal_a$, $a \in A'$.

A.7 Correctness of the Private Communication Implementation

To prove correctness of $PCImpl_1$, we demonstrate an implementation relationship between $PCImpl_1$ and PC. The invariant and implementation proofs presented here are similar to [Lyn99]. The proofs have been modified to mirror the Isabelle proofs. In particular, instead of a simulation relation we use a weak refinement mapping between the states of $PCImpl_1$ and PC.

A.7.1 Invariants

Invariant A.5. In all reachable states of $PCImpl_1$, the following are true:

- 1. If $Enc_{p,q}$. shared-key $\neq \perp$ then $Enc_{p,q}$. shared-key = KD. chosen-key.
- 2. If $Dec_{p,q}$.shared-key $\neq \perp$ then $Dec_{p,q}$.shared-key = KD.chosen-key.

Proof. We prove this by induction on the length of an execution.

Basis: Both claims are true in the initial state because $Enc_{p,q}.shared-key$ and $Dec_{p,q}.shared-key$ are both \perp .

Inductive step: Consider a step (s, α, s') of the implementation, where s satisfies the invariant.

1. $\alpha = choose-key$

By the precondition on α and the inductive hypothesis, $KD.chosen-key = Enc_{p,q}.shared-key = Dec_{p,q}.shared-key =$ \bot in s. Therefore, $Enc_{p,q}.shared-key = Dec_{p,q}.shared-key =$ \bot in s'.

2. $\alpha = grant(u)_p$ By the precondition on α , $KD.chosen-key = Enc_{p,q}.shared-key = <math>Dec_{p,q}.shared-key = u$ in s'.

In other cases, the invariant is trivially preserved.

Invariant A.6. In all reachable states of $PCImpl_1$, the following are true:

- 1. If $Enc_{p,q}$. shared-key = \perp then IC.buffer(p, q) is empty.
- 2. If $Enc_{p,q}$. shared-key = \perp then $Dec_{p,q}$ buffer is empty.

Proof. By induction. For the base case, both parts of the claim are true in the initial state, channel and decoder buffers are empty.

For the inductive step, consider a step (s, α, s') of $PCImpl_1$, where s satisfies the invariant. There are two non-trivial cases that add elements to channel or decoder buffers:

1. $\alpha = IC\text{-}send(u)_{p,q}$

The precondition of this action ensures that $Enc_{p,q}$ shared-key $\neq \perp$, so this step cannot violate part 1 of the invariant. Part 2 is trivially preserved.

2. $\alpha = IC\text{-}receive(u)_{p,q}$

If $Enc_{p,q}$ shared-key = \bot , then by the inductive hypothesis IC.buffer(p,q) is empty, so this step cannot be enabled, and therefore cannot violate part 2 of the invariant. Part 1 is trivially preserved.

Invariant A.7. In all reachable states of $PCImpl_1$ the following holds: for all $p, q \in P$, and all $u \in N$, $u \notin IC.buffer(p, q)$.

Proof. By induction. For the base case, the claim is trivially true in the initial state, since IC.buffer(p,q) is empty.

For the inductive step, consider a step (s, α, s') of $PCImpl_1$, where s satisfies the invariant. The only non-trivial case is $\alpha = IC\text{-}send(u)_{p,q}$, where u = enc(m, k).

The precondition and type considerations imply that $m \in [MConst_{\mathcal{C}}]$ and $k \in [KConst_{\mathcal{C}}]$. So $m \cap MConst_{\mathcal{C}} \neq \emptyset$; let m' be any element in $m \cap MConst_{\mathcal{C}}$. Similarly, $k \cap KConst_{\mathcal{C}} \neq \emptyset$; let k' be any element in $k \cap KConst_{\mathcal{C}}$. Then $enc(m', k') \in u$.

Suppose that $u \in [MConst_{\mathcal{C}}]$. Then $u \cap MConst_{\mathcal{C}} \neq \emptyset$ so let u' be any element in $u \cap MConst_{\mathcal{C}}$. Then [enc(m',k')] = u = [u']. But Lemma A.2 implies that enc(m',k') and u' are not equivalent terms, because the difference between the number of enc and dec operators in the first of these is 1 and the difference in the second of these is 0. It follows that $u \notin [MConst_{\mathcal{C}}]$, which implies that this event does not add an element of $M = [MConst_{\mathcal{C}}]$ to the channel IC.

By an identical argument, $u \notin [KConst_{\mathcal{C}}]$.

Invariant A.8. In all reachable states of $PCImpl_1$, if $u \in N$ then $u \notin Eve.has$.

Proof. By induction. For the base case, the claim is trivially true in the initial state, since Eve.has is empty. For the inductive step, consider a step (s, α, s') of $PCImpl_1$, where s satisfies the invariant. There are three non-trivial cases:

1. $\alpha = eavesdrop(u)_{p,q,a}$

This action cannot add an element of N to Eve.has, because by invariant A.7 there are no elements of N in IC.buffer(p,q) in state s.

2. $\alpha = learn(u)_a$

The precondition of this action ensures that $u \notin N$.

3. $\alpha = compute(u, f)_a$

By the inductive hypothesis, there are no elements of N in s.Eve.has. In particular, there are no keys (of type K) in s.Eve.has. So this action cannot be enabled in s.

We present the Isabelle proof of invariant A.8.

```
Goal "invariant PCImpl_ioa lemmaA_6";
(* Apply simplification tactic to reduce the goal to (non-trivial) subgoals
   corresponding to automata actions
by (simplify_inv_goal_tac lemmaA_6_def 1);
(* There are three cases still left to show: eavesdrop, learn, and compute. *)
(* eavesdrop *)
(* Strip outer quantifiers and implications, flatten conjunctions
   in hypotheses *)
by (REPEAT (rtac allI 1 ORELSE rtac impI 1 ORELSE etac conjE 1));
by (rename_tac "s t u p q" 1);
(* Apply invariant lemma A.5 *)
by (apply_inv_tac lemmaA_5 lemmaA_5_def 1);
(* The rest is definition expansion, quantifier instantiation,
   and simplification *)
sf [Ball_def] 1;
by (strip_tac 1);
by (thin_tac "ALL x. x : N_set --> x ~: eve s" 1);
by (eres_inst_tac [("x", "p")] allE 1);
by (eres_inst_tac [("x", "q")] allE 1);
by (eres_inst_tac [("x", "x")] allE 1);
by (case_tac "x = u" 1);
sf [] 1;
ba 1;
(* learn *)
(* Solved automatically by Isabelle *)
by (Blast_tac 1);
(* compute *)
```

```
(* Solved automatically by Isabelle after expanding some definitions *)
by (asm_full_simp_tac (simpset() addsimps [N_set_def]) 1);
by (Blast_tac 1);

(* done *)
qed "lemmaA_6";
```

High-level tactic simplify_inv_goal_tac takes care of breaking down the invariant definition, applying the Isabelle induction tactic, and simplifying the resulting cases. In the example invariant proof shown here, the user is left with the same three non-trivial cases that were considered in the hand proof. The tactic apply_inv_tac is another instance where a high-level step in the hand proof can be simulated effectively by a high-level Isabelle tactic. In the example proof for the case $\alpha = eavesdrop(u)_{p,q,a}$, apply_inv_tac applies the invariant A.7 to state s and adds the result to the list of assumptions in the current goal, to be used later in the proof.

A.7.2 Implementation Proof

We show that $PCImpl_1$ implements PC by exhibiting a weak refinement mapping F from the states of $PCImpl_1$ to the states of PC. F(s) is the multiset union of three multisets, A_1 , A_2 , and A_3 , where:

- 1. $A_1 = s.Enc_{p,q}.buffer$.
- 2. $A_2 = dec(s.IC.buffer(p, q), s.KD.chosen-key)$ if $s.KD.chosen-key \neq \bot$ else \emptyset .
- 3. $A_3 = dec(s.Dec_{p,q}.buffer, s.KD.chosen-key)$ if $s.KD.chosen-key \neq \bot$ else \emptyset .

Thus, the multiset of messages in transit at the specification level is obtained by combining the multisets of messages at the encoder and the decoder and the multiset of messages in the insecure channel. The messages in the insecure channel and decoder buffers must be decoded with the shared key to get the correspondence.

Theorem A.9. F is a weak refinement mapping.

Proof. The proof proceeds by induction.

Base: Easy – in the start states of PC and $PCImpl_1$ all the multisets are empty.

Inductive step: Consider (s, π, s') in the implementation, where s is a reachable state. The interesting cases are:

1. $\pi = IC\text{-}send(u)_{p,q}$, where u = enc(m,k)

This corresponds to the trivial one-state execution fragment F(s) of PC(U, P, M, A). We must argue that F(s') = F(s). It follows from invariant A.5 and the precondition that this action is enabled only if $s.KD.chosen-key \neq \bot$. So this event removes m from $Enc_{p,q}.buffer$ (and from A_1). The encoded version u of m is added to the insecure channel, and from the equations relating enc and dec functions it follows that m is added to A_2 . So the multiset F(s') is the same as F(s).

2. $\pi = IC\text{-}receive(u)_{p,q}$

The argument is similar to the case $\pi = IC\text{-}send(u)_{p,q}$. The key point is that u is accepted by dec, because it is of type "M". This follows from the precondition in the insecure channel and uses an invariant saying that all the elements of $IC.buffer_{p,q}$ are always of type "M". (This invariant was omitted in the description above, but has been proven in Isabelle).

3. $\pi = PC\text{-}receive(u)_{p,q}$

This corresponds to the same action in PC. In this step, u = dec(m, s.KD.chosen-key) for some $m \in s.Dec_{p,q}.buffer$ by invariant A.5. Thus, $u \in F(s).buffer(p,q)$, which means that π is enabled in the specification automaton, in state F(s).

It remains to show that after executing π in state F(s), PC must be in state F(s'). One copy of m is removed from $s.Dec_{p,q}.buffer$ (and therefore from A_3) while a copy of u is removed from the abstract channel F(s).buffer(p,q). Since u = dec(m, s.KD.chosen-key), this preserves the correspondence between the multisets.

4. $\pi = reveal(u)_a$

This corresponds to $reveal(u)_a$ in the specification PC. We must show that $u \notin M$. The precondition for $reveal(u)_a$ (in Eve) implies that $u \in s.Eve.has$. Invariant A.8 implies that $u \notin N$, which implies that $u \notin M$.

5. $\pi = choose-key$

This corresponds to the trivial one-state execution fragment F(s) of PC(U, P, M, A). From the precondition, we have $s.KD.chosen-key = \bot$. It follows from invariants A.5 and A.6 that the insecure channel and decoder buffers are empty in s. Therefore, this action has no effect on the multisets of the mapping F.

Theorem A.10. $PCImpl_1(\mathcal{C}, P, A, U', A') \leq PC(U, P, M, A)$.

Proof. Follows from Theorems A.9 and 2.1.

B Diffie-Hellman Key Distribution Implementation

This section describes the Diffie-Hellman key distribution protocol. Throughout the section, we assume \mathcal{C} is an augmented base-exponent cryptosystem, $P = \{p1, p2\}$, and A is a nonempty set.

B.1 The Endpoint Automata

We define two symmetric automata, for the two elements of P.

```
DH(\mathcal{C}, P)_{p1}: Signature:
```

```
Input: Internal: Internal: IC\text{-}receive(b)_{p2,p1}, b \in set_{\mathcal{C}}("B") choose\text{-}exp_{p1} Output: IC\text{-}send(b)_{p1,p2}, b \in set_{\mathcal{C}}("B") grant(b)_{p1}, b \in set_{\mathcal{C}}("B")
```

States:

```
\begin{array}{l} chosen\text{-}exp \in [XConst1_{\mathcal{C}}] \cup \{\bot\}, \text{ initially } \bot \\ base\text{-}sent, \text{ a Boolean, initially } false \\ rcvd\text{-}base \in set_{\mathcal{C}}(``B") \cup \{\bot\}, \text{ initially } \bot \\ granted, \text{ a Boolean, initially } false \\ \end{array}
```

Derived variables:

```
chosen-base ∈ set<sub>C</sub>("B") \cup {\bot}, given by: if chosen-exp \neq \bot then exp([b0_C], chosen-exp) else \bot
```

Transitions:

```
choose\text{-}exp_{p1}
                                                                               IC-receive(b)_{p\,2,p\,1}
                                                                                   Effect:
    Precondition:
        \mathit{chosen-exp} = \bot
                                                                                       rcvd-base := b
    Effect:
                                                                               grant(b)_{p1}
        chosen-exp := choose x
           where x \in [XConst1_C]
                                                                                   Precondition:
                                                                                       \mathit{chosen\text{-}exp} \neq \bot
IC	ext{-}send(b)_{p1,p2}
                                                                                       rcvd-base \neq \bot
    Precondition:
                                                                                       b = exp(rcvd-base, chosen-exp)
        chosen-exp \neq \bot
                                                                                       granted = false
                                                                                   Effect:
        b = chosen-base
        base-sent = false
                                                                                       granted := true
    Effect:
        base\text{-}sent := true
```

The automaton for p2 is the same, but interchanges uses of p1 and p2, and likewise of XConst1 and XConst2.

```
DH(\mathcal{C}, P)_{p2}:
Signature:
```

```
\begin{array}{ll} \text{Input:} & \text{Internal:} \\ & IC\text{-receive}(b)_{p1,p2}, \, b \in set_{\mathcal{C}}("B") \\ & \text{Output:} \\ & IC\text{-send}(b)_{p2,p1}, \, b \in set_{\mathcal{C}}("B") \\ & grant(b)_{p2}, \, b \in set_{\mathcal{C}}("B") \end{array}
```

States:

```
\begin{array}{l} chosen\text{-}exp \in [XConst2_{\mathcal{C}}] \cup \{\bot\}, \text{ initially } \bot \\ base\text{-}sent, \text{ a Boolean, initially } false \\ rcvd\text{-}base \in set_{\mathcal{C}}("B") \cup \{\bot\}, \text{ initially } \bot \\ granted, \text{ a Boolean, initially } false \\ \end{array}
```

Derived variables:

```
chosen-base \in set_{\mathcal{C}}("B") \cup \{\bot\}, \text{ given by:} if chosen-exp \neq \bot \text{ then } exp([b0_{\mathcal{C}}], chosen-exp) \text{ else } \bot
```

Transitions:

```
\begin{array}{c} {\it choose-exp}_{p2} \\ {\it Precondition:} \end{array}
                                                                                     IC-receive(b)_{p1,p2}
                                                                                          Effect:
         chosen-exp = \bot
                                                                                               rcvd-base := b
    Effect:
                                                                                     grant(b)_{p2}
         chosen-exp := choose x
            where x \in [XConst2_{\mathcal{C}}]
                                                                                          Precondition:
                                                                                              \mathit{chosen\text{-}exp} \neq \bot
IC-send(b)_{p_2,p_1}
                                                                                              rcvd-base \neq \bot
                                                                                              b = exp(rcvd-base, chosen-exp)
    Precondition:
         chosen-exp \neq \bot
                                                                                              granted = false
                                                                                          Effect:
         b = chosen-base
                                                                                              granted := true
         base-sent = false
    Effect:
         base-sent := true
```

B.2 The Complete Implementation

In the rest of this section, we assume: $U' = set_{\mathcal{C}}$; $K' = [B2_{\mathcal{C}}]$; $X' = [XConst2_{\mathcal{C}}] \cup [XConst2_{\mathcal{C}}]$; $N' = K' \cup X'$.

The implementation consists of two endpoint automata, an insecure channel, an eavesdropper and an environment. Specifically, implementation $KDImpl(\mathcal{C}, P, A)$ is the composition of the following automata, with certain actions hidden:

- $DH(\mathcal{C}, P)_p$, $p \in P$, endpoint automata.
- IC(U', P, A), $Eve(\mathcal{C}, P, A)$, Env(U', A, N').

To get $KDImpl(\mathcal{C}, P, A)$, we hide: $eavesdrop_{p,q,a}$, $p, q \in P$, $p \neq q$, $a \in A$; $IC\text{-}send_{p,q}$, $IC\text{-}receive_{p,q}$, $p, q \in P$, $p \neq q$; $learn_a$, $a \in A$.

B.3 Invariants

In the system KDImpl, we use DH(p) for $p \in P$, IC, and Eve as handles to help in naming state variables in the composed state. The first invariant says that messages that have been received or are in transit are correct:

Invariant B.1. In all reachable states of KDImpl, the following are true:

- 1. If DH(p). revd-base $\neq \bot$ and $q \neq p$ then DH(q). chosen-exp $\neq \bot$, and DH(p). revd-base = DH(q). chosen-base.
- 2. If $u \in IC.buffer(p,q)$, then $DH(p).chosen-exp \neq \bot$, and u = DH(p).chosen-base.

Remark: There was a typo in part 1 of invariant B.1 as stated in [Lyn99]. Client names p and q were reversed in the conclusion, which read DH(q).rcvd-base = DH(p).chosen-base instead of DH(p).rcvd-base = DH(q).chosen-base.

The next two invariants say that no N' elements ever appear in Eve.has or in the insecure channel.

Invariant B.2. In all reachable states of KDImpl, for all $p, q \in P$, $p \neq q$, and all $u \in N'$, $u \notin IC$. buffer (p, q).

Proof. Analogous to the proof of invariant A.7. Base: The claim is true initially, because the channels are empty.

Inductive step: Consider a step (s, π, s') of the implementation, where s satisfies the invariant. The interesting case is:

1. IC-send $(b)_{p,q}$

b is an equivalence class of a singly-exponentiated base b0, and thus cannot be a member of X' (a set of non-exponentiated constants) or a member of K' (a set of doubly-exponentiated bases) by Lemma A.4. Thus, this action cannot add a member of N' to IC.buffer(p,q).

Invariant B.3. In all reachable states of KDImpl, if $u \in N'$ then $u \notin Eve.has$.

Proof. Analogous to the proof of invariant A.8. Base: The claim is true initially, because Eve.has is empty. Inductive step: Consider a step (s, π, s') of the implementation, where s satisfies the invariant. The interesting cases are:

- 1. $eavesdrop(u)_{p,q,a}$
 - Applying invariant B.2 to state s, it follows that u cannot be a member of N'.
- 2. $learn(u)_a$

We use the precondition in Env.

3. $compute(u, f)_a$.

The only function in the cryptosystem is exp. This can't produce any elements of [XConst1] or [XConst2] because of type considerations. Moreover, in order to produce an element of [B2], an element of $[XConst1] \cup [XConst2]$ is needed.

B.4 Implementation Proof

We show that $KDImpl(\mathcal{C}, P, A)$ implements KD(U, P, K, A) using a refinement mapping. The mapping F is defined as follows:

- 1. If $s.DH(p).chosen-exp \neq \bot$ for all $p \in P$, then $F(s).chosen-key = exp(s.DH(p1).chosen-base, s.DH(p2).chosen-exp), and otherwise <math>F(s).chosen-key = \bot$.
- 2. $F(s).notified = \{p \in P : s.DH(p).granted\}.$

Theorem B.4. F is a refinement mapping.

Proof. By induction.

Base: Easy.

Inductive step: Consider (s, π, s') and t and consider cases. The most interesting cases are:

1. $\pi = choose\text{-}exp_p$.

If $s.DH(q).chosen-exp = \bot$, where $q \neq p$ then this maps to the trivial one-state execution fragment F(s). The correspondence is trivially preserved. Otherwise, this corresponds to a one-action move choose-key, with a chosen value of

exp(s'.DH(q).chosen-base, s'.DH(p).chosen-exp).

Enabling is straightforward, as is the preservation of the refinement.

2. $\pi = IC\text{-send}(b)_{p,q}$.

This corresponds to the trivial one-state execution fragment F(s). It is easy to see that F(s') = F(s).

3. $\pi = IC\text{-}receive(b)_{p,q}$

This corresponds to the trivial one-state execution fragment F(s). It is easy to see that F(s') = F(s).

4. $\pi = grant(b)_p$

This corresponds to a one-action move $grant(b)_p$ in KD. The interesting fact to show here is the enabling, specifically, that the value b = exp(s.DH(p).rcvd-base, s.DH(p).chosen-exp) is equal to F(s).chosen-key. Invariant B.1 implies that

b = exp(s.DH(q).chosen-base, s.DH(p).chosen-exp).

and equations in the cryptosystem imply that this is equal to

exp(exp([b0], s.DH(p1).chosen-exp), s.DH(p2).chosen-exp). The definition of F says that this is equal to F(s).chosen-key, as needed.

5. $\pi = eavesdrop$

Corresponds to trivial fragment. Easy to see correspondence preserved.

6. $\pi = compute$

Corresponds to trivial fragment. Easy to see correspondence preserved.

7. $\pi = learn(u)_a$

Corresponds to trivial fragment. Easy to see correspondence preserved.

8. $\pi = reveal(u)_a$

This corresponds to a one-action move $reveal(u)_a$ in KD. We must show that $u \notin K'$. The precondition for $reveal(u)_a$ (in Eve) implies that $u \in s.Eve.has$. Invariant B.3 implies that $u \notin N'$, which implies that $u \notin K'$.

Theorem B.5. $KDImpl(\mathcal{C}, P, A) \leq KD(U, P, K, A)$.

Proof. By Theorems B.4 and 2.1.

C Combining Diffie-Hellman Key Distribution with Private Communication

Now we are ready to combine the Diffie-Hellman key distribution implementation with the rest of the private communication protocol. The new private communication protocol is identical to $PCImpl_I$, with one change: the key distribution specification KD is replaced by Diffie-Hellman key distribution. As we said earlier, we assume that the key distribution protocol and the private communication protocol have separate insecure channels and eavesdroppers, and the eavesdroppers do not communicate with each other.

Let \mathcal{C} be a shared-key cryptosystem and \mathcal{E} a base-exponent cryptosystem. In this section, we assume: $U = set_{\mathcal{C}}$; $M = [MConst]_{\mathcal{C}}$; $K = [[B2]_{\mathcal{E}}]_{\mathcal{C}}$; $N = M \cup K$; $U' = set_{\mathcal{E}}$; $K' = [B2_{\mathcal{E}}]$; $X' = [XConst1]_{\mathcal{E}} \cup [XConst2]_{\mathcal{E}}$; $N' = K' \cup X'$; $P = \{p1, p2\}$; A is a nonempty set; A' is an arbitrary set, disjoint from A. Note that the key set K of cryptosystem \mathcal{C} consists of doubly-exponentiated bases of cryptosystem \mathcal{E} .

As before, the implementation consists of encoder and decoder components, an insecure channel, eavesdropper and environment, plus a key distribution module. More precisely, the implementation, $PCImpl_2(\mathcal{C}, \mathcal{E}, P, A, A')$, is obtained by composing the following automata and then hiding certain actions:

- $Enc(\mathcal{C}, P)_{p,q}, Dec(\mathcal{C}, P)_{p,q}, p, q \in P, p \neq q$.
- IC(U, P, A), Eve(C, P, A), Env(U, A, N).
- $KDImpl(\mathcal{E}, P, A')$, the key distribution module.

In this system, the eavesdropper Eve does not acquire any information directly from the KDImpl component, and conversely, the eavesdropper inside KDImpl cannot receive information from outside KDImpl.

To get $PCImpl_2(\mathcal{C}, \mathcal{E}, P, A, A')$, we hide the following actions in the composition just defined: $eavesdrop_{p,q,a}$, $p, q \in P$, $a \in A$; IC-send $_{p,q}$, IC-receive $_{p,q}$, $p, q \in P$; $grant_p$, $p \in P$; $learn_a$, $a \in A$; $reveal_a$, $a \in A'$.

Theorem C.1. $PCImpl_2(\mathcal{C}, \mathcal{E}, P, A, A') \leq PC(U, P, M, A)$.

Proof. From theorem B.5 we have $KDImpl(\mathcal{E}, P, A') \preceq KD(U', P, K, A')$. The only difference between $PCImpl_2$ and $PCImpl_1$ is that we have substituted $KDImpl(\mathcal{E}, P, A')$ for KD(U', P, K, A'). So by the compositionality theorem 2.2, $PCImpl_2(\mathcal{C}, \mathcal{E}, P, A, A') \preceq PCImpl_1(\mathcal{C}, P, A, U', A')$. The result then follows by theorem A.10 and transitivity of \preceq .